

OCEANIC FOODS LTD

Pioneering Innovating Growing

Results & Strategy Presentation July, 2019



DISCLAIMER



This Investor Presentation has been prepared by ValueWiseIR LLP in consultation with Oceanic Foods Limited (OFL) and does not constitute a prospectus or placement memorandum or an offer to acquire any securities. This presentation or any other documentation or information (or any part thereof) delivered or supplied should not be deemed to constitute an offer. No representation or warranty, express or implied is made as to, and no reliance should be placed on, the fairness, accuracy, completeness or correctness of such information or opinions contained herein. The information contained in this presentation is only current as of its date. Certain statements made in this presentation may not be based on historical information or facts and may be "forward looking statements", including those relating to the general business plans and strategy of OFL its future financial condition and growth prospects, future developments in its industry and its competitive and regulatory environment, and statements which contain words or phrases such as 'will', 'expected to', 'horizons of growth', 'strong growth prospects', etc., or similar expressions or variations of such expressions. These forward-looking statements involve a number of risks, uncertainties and other factors that could cause actual results, opportunities and growth potential to differ materially from those suggested by the forward-looking statements. Further, no representation or warranty expressed or implied is made nor is any responsibility of any kind accepted with respect to the completeness or accuracy of any information. Also, no representation or warranty, express or implied, is made that such information remains unchanged in any respect as of any date or dates after those stated herein with respect to matters concerning any statement made in this Investor Presentation. OFL may alter, modify or otherwise change in any manner the content of this presentation, without obligation to notify any person of such revision or changes. This presentation cannot be copied and disseminated in any manner. No person is authorized to give any information or to make any representation not contained in and not consistent with this presentation and, if given or made, such information or representation must not be relied upon as having been authorized by or on behalf of OFL . This presentation is strictly confidential. The earlier versions of this presentation, were in draft form, and should not be circulated or referred to by any person.

PROFILE Oceanic Foods



Management



Vinodrai Patel, Promoted company in 1972 and has since been the guiding force for the management team. He is the ex-Chairman and Managing Director with deep experience in Food processing. He has served as President, Jamnagar Chamber of Commerce & Industry and the President of All India Dehydrated Processing Association.



Ajesh Patel, Chairman & Whole Time Director, has experience of more than two decades in Food Processing industry and has overall responsibility in procurement & production. He is currently the treasurer of Jamnagar Chamber of Commerce and Industry.



Tulan Patel, Managing Director and CEO, oversees overall company operations and finance. He is a Bachelor of Computer Engineering from Bharatiya Vidhyapeeth, Pune and Masters in CS from The University of Akron (USA). He is also an Executive Committee Member of All India Food Processor Association (AIFPA).

About Oceanic

Oceanic Foods Limited Listed on the BSE SME Platform in March 2017. Established in 1972, it is a pioneer in Industrial production and sale of Dehydrated Vegetables and herbs in India. With one the most modern plants in the Industry, it caters to many MNC's in the food segment for their procurement in the domestic and international market.

The company has received several awards at state and national level, starting from The Excellence in Export Award in 1981 by then president of India.

OUR MISSION Statement



Mission Statement

"To expand our business across the globe, supply finest products and establish long term mutually beneficial relationship with our customers to promote healthy living"





Vision Statement

- To be among top 5 globally renowned Dehydrated Vegetables segment
- To be one of trusted brand in B2B as well as retail business in food industry

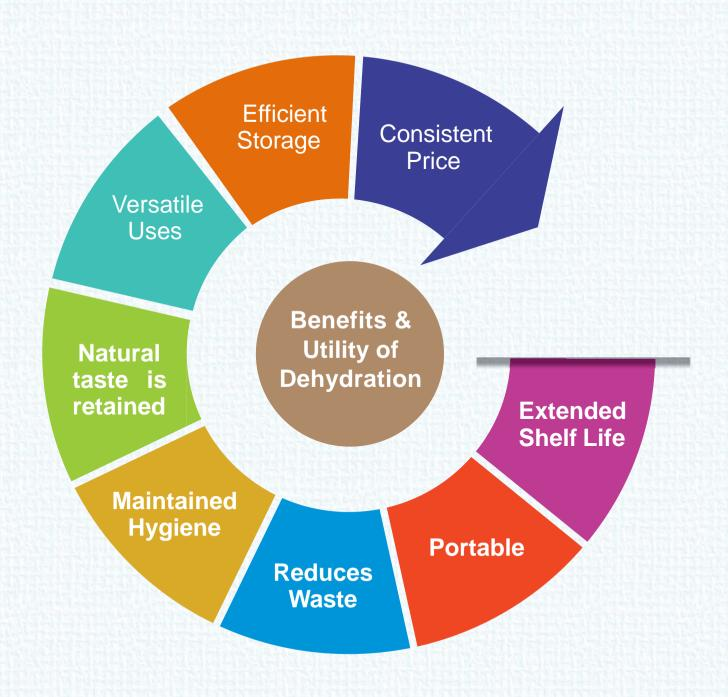
MILESTONES



- * 1972: Pioneer in setting up Industrial Vegetable Dehydration Unit in India
- ❖ 1981 : Presidential Award for Excellence in Export
- ❖ 2004: Implemented HACCP Systems Standards, received 1ST HACCP in Dehydration Industry in India
- ❖ 2005: USFDA Registered
- * 2007 : Successfully Obtained Halal and Kosher Certification
- ❖ 2009 : Automated processing lines & Capacity Expansion
- * 2010 : Completed SEDEX (SMETA Sedex Members Ethical Trade Audit) audit
- ❖ 2011 : Begun Agricultural Sustainability Program for Onion & Garlic
- * 2012 : Testing laboratory expanded, got approvals from MNC's
- **2013**: Attained 100% Sustainable Sourcing certificate for dehydrated Onions & Garlics
- * 2015 : Awarded by NIFTEM (National Inst. of Food Technology Entrepreneurship & Management) Conclave
- ❖ 2017: Listing of Shares of the company on BSE SME Platform
- 2018 : Alcumus ISOQAR Certificate for Global standards for Food Safety
- ❖ 2018: Mr.Tulan Patel, CEO was awarded with the 'Indian Achievers Award 2018"
- ❖ 2019: Successfully attained latest quality standard "BRC 8.0 A Grade" certification
- 2019 : Bonus Issue (June, 2019) in ratio of 2:1 (Two Bonus Shares for every One held)
- ❖ 2019: Ranked among India top 100 SME companies and awarded SME'100 in June, 2019

DEHYDRATION Benefits & Utility





DEHYDRATION Process




A systematic process of food preservation

For a longer period of time

By extracting moisture

There by inhibiting the growth of microorganisms



REVENUE Portfolio





Dehydrated Garlic

- Dehydrated Garlic Flakes
- Dehydrated Garlic Chopped
- Dehydrated Garlic Minced
- Dehydrated Garlic Granules
- Dehydrated Garlic Powder
- Dehydrated Toasted Garlic (All Forms)
- Dehydrated Fried Garlic


Dehydrated Onion

White, Red & Pink Onions

- Dehydrated Onion Flakes
- Dehydrated Onion Chopped
- Dehydrated Onion Minced
- Dehydrated Onion Granules
- Dehydrated Onion Powder
- Dehydrated Onion Toasted (All Forms)
- Dehydrated Onion Fried



Product Wise Turnover





WIDE RANGE Of Product Offering



DEHY. GREEN CHILLI POWDER	DEHY. POTATO POWDER
DEHY. GINGER POWDER	DEHY. CARROT CUBES
DEHY. TAMARIND POWDER	DEHY. CARROT POWDER
DEHY. SWEET NEEM (CURRY) LEAVES	DEHY. CABBAGE POWDER
DEHY. SWEET NEEM (CURRY) LEAVES	DEHY. SPINACH FLAKES
DEHY. MINT LEAVES	DEHY. SPINACH POWDER
DEHY. MINT LEAVES POWDER	DEHY. LEMON POWDER
DEHY. CORIANDER LEAVES	DEHY. BEET ROOT POWDER
DEHY. CORIANDER LEAVES POWDER	DEHY. PARSLEY LEAVES
DEHY. KASURI METHI LEAVES	CUMIN SEEDS
DEHY. KASURI METHI LEAVES POWDER	BLACK SALT POWDER
DEHY. RAW MANGO POWDER (AMCHUR)	NON IODIZED FINE SALT
DEHY. TOMATO POWDER	RAW SALT
*** Customized packing is available on demand.	IODIZED FINE SALT



Onion Powder



Amchur Powder



Garlic Powder



Methi Powder



Chilly Powder



Tamarind Powder



Mint Powder



Corriander Powder



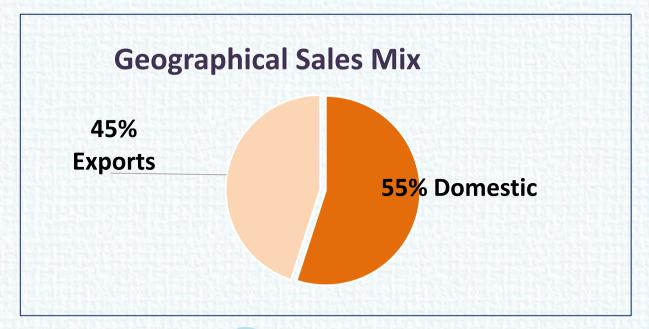
Curry Powder



Potato Powder

GLOBAL Presence







	Qty (MT)		Sales (Rs.Crs)	
Location	FY19	FY18	FY19	FY18	
Philippines	160	144	2.04	2.13	
Nigeria	366	209	6.75	2.13	
Japan	40	57	0.43	0.78	
Cameroon	300	184	5.07	1.86	
Cote D'voire	543	907	9.67	8.17	
Senegal	186	226	3.37	2.32	
Peru	86	15	1.48	0.27	
Malaysia	21	33	0.20	0.38	
Others (Overseas)	0	33	0	12.48	
India	8,244	5,042	43.70	44.26	
Total	9,946	6,850	72.73	74.78	

MARQUEE Clients





























INDIA Large Global Farm Producer



Destination India - A Billion Reasons To Invest In India

- ✓ Worlds fastest growing economy, amongst the largest producers of food.
- ✓ USD 915 billion food and grocery market by 2020, of which USD 390 billion is in the food retail sector. Over 15 million mom and pop stores.
- √ 1.3 billion consumers. Amongst the world's largest markets.
- ✓ Enabling policy environment. Fast clearances. Regulations aligned with global rules.
- ✓ USD 32 billion of India food and beverages exports in FY2017.
- ✓ World-class facilities. Assured access to power, water and resources.
- ✓ World's second-largest producer of farm output.



GOVERNMENT Promoting Food Processing





Indian Government promoting Food Industry:

- ✓ Subsidies for Food Sector, Export Incentives and has now become a major Focus Sector,
- ✓ Aiming to increase its contribution Worldwide by 2025.
- ✓ India's food processing sector may attract \$ 33 billion.
- ✓ World Food India investment worth Rs. 1.2 lakh crore.
- ✓ Agriculture & Food Industry occupied a share of 8.92% in India's overall exports in the year 2016-17 witnessing a positive growth of 0.55%





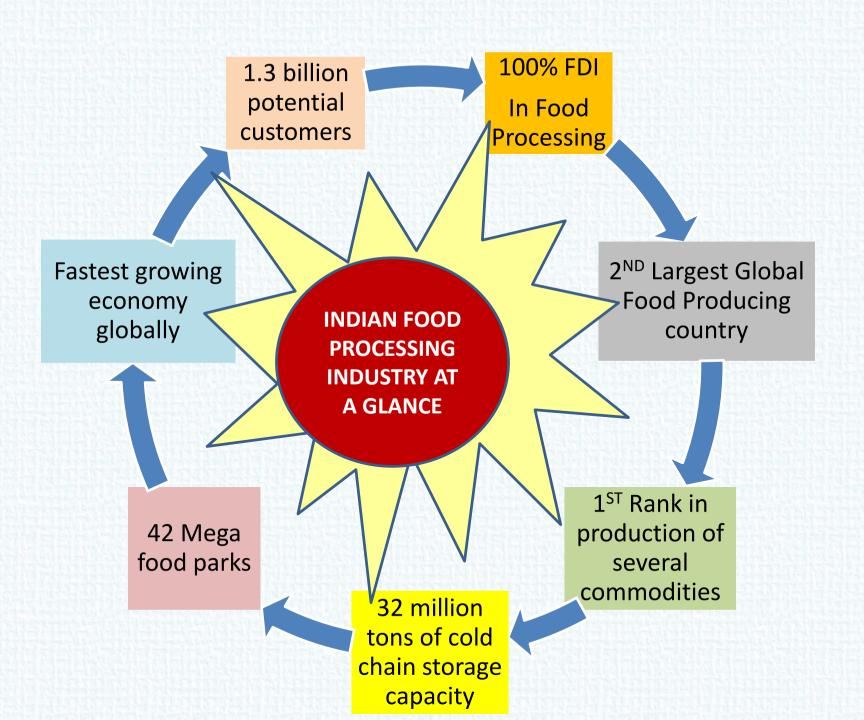
- ✓ Food processing will be main industry in future Jaitley
- ✓ Food Ingredients Industry growth to be boosted as it is the input to almost all food processing
- ✓ FSSAI plans 'one nation, one food safety law'
- ✓ FSSAI launches Food Regulatory Portal



<u>source:</u> <u>www.foodprocessingbazaar.com</u> <u>www.</u> indiantradeportal.in

FOOD PROCESSING A Sun Rise Industry





PIONEERING, INNOVATING, GROWING





PIONEER In Food Dehydration Industry



Formerly known as Oceanic
Dehydrates established
as a pioneer in the
field of Dehydration
Industry in India

Implemented HACCP
Systems Standards and received First HACCP
Certificate in Dehydration Industry in India

Oceanic Obtained Halal and Kosher Certificate Oceanic has completed SEDEX (SMETA – Sedex Members Ethical Trade Audit) audit





2007



Presidential Award for Excellence in Export

1981

Oceanic got registered in USFDA

2005

Oceanic had automated all its processing lines with indigenous technology besides capacity expansion

2009

(Cont..)



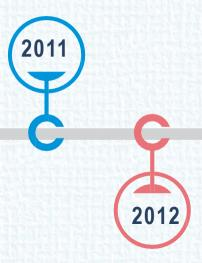
Oceanic begins
Agricultural
sustainability
program for onion
and garlic

Oceanic attained 100% Sustainable Sourcing certified for dehydrated Onions and Garlics

Conversion into Public Limited company Alcumus
ISOQAR
Certificate for
Global
standards for
Food Safety

Two Bonus
Shares Issued for
every share in
June, 2019

Ranked among India top 100 SME's & awarded SME'100



New laboratory implemented in Oceanic, with enhanced testing capabilities

Awarded through
NIFTEM (National
Institute of Food
Technology
Entrepreneurship and
Management) Conclave

2015

Listing of Securities of the company on BSE SME Platform



Successfully attained latest and greatest quality standard "BRC 8.0 – A Grade" certification.

GROWTH With Innovation



Dehydrated Foods: Think Oceanic

CURRENT STATUS

Full Capacity

Currently processing 3750 tpa of dehydrated Onion; 1000 tpa of dehydrated Garlic & 500 tpa of Dehydrated Vegetables

Over four decades of established relationships with MNCs - Nestle, Unilever, ITC, Givaudan, IFF etc

Raw Materials abundantly available in & around Gujarat; Contract farming & market supply chain established



FUTURE OUTLOOK

Plans for capacity expansion

The existing capacity is to be expanded &

Removal of Bottlenecks to reduce transportation and processing costs

Innovating 2022: Targeting Oceanic's health ingredients division catering "Food as Health" Concept



Rs. In Crores	FY2018-19	FY2019-20 Est	FY2020-21 Est	FY2021-22 Est
Turnover	75	95	105-120	150-160
PAT	2.1	3.1	6.0	10.0

- ✓ PAT improving on higher operational efficiency
- ✓ Volume growth is estimated to remain strong on good demand for dehydrated products, both in domestic and export markets
- ✓ The estimates are conservative & achievable
- ✓ Guidance is based on management estimates and are forward looking which may vary from actuals due to unforeseen circumstances.





✓ Planning to launch retail sales of Dehydrated Vegetable variants and also Seed Spices in B2B business

AWARDS & Recognition





















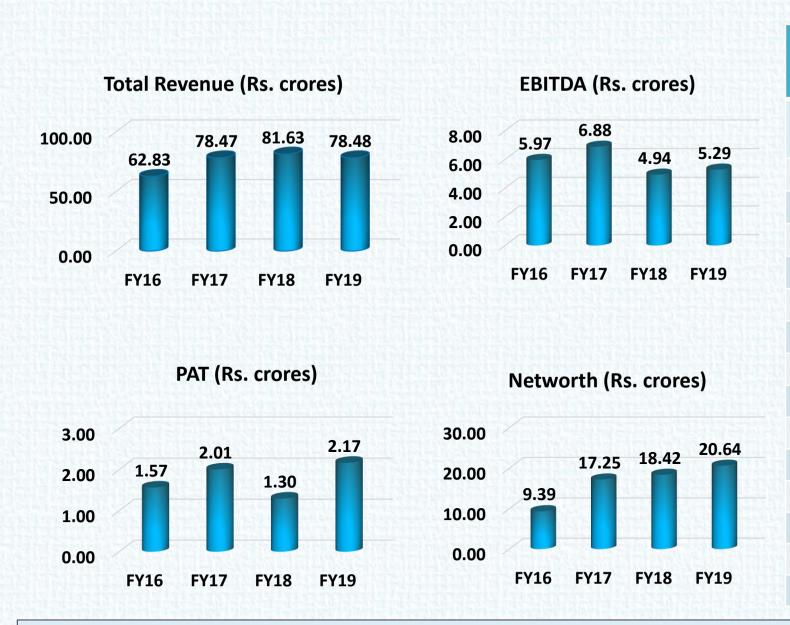






FINANCIAL Performance





LONG DIVIDEND PAYING HISTROY

Fiscal Year	DIVIDEND Percentage # Increased Equity		
2005-06	16%		
2006-07	17%		
2007-08	18%		
2008-09	19%		
2009-10	20%		
2010-11	21%		
2011-12	22%		
2012-13	23%		
2013-14	24%		
2014-15	25%		
2015-16	2.5%#		
2016-17	2.5%#		
2017-18	2.5%#		
2018-19	1.0%#		

- # Dividend on fully diluted shares.
- In June, 2019 Bonus issued in ratio of 2:1 (Two Shares for every one held). The equity capital will increase to Rs.11.13 crores (1.125 crore shares of Rs.10 each).

PROFIT & LOSS Highlights



Particulars (Rs.Crores)	FY19	FY18	FY17	FY16
INCOME				
Revenue from Operations	78.4	81.50	78.26	62.62
Other income	0.08	0.13	0.21	0.21
TOTAL REVENUE	78.48	81.63	78.47	62.83
EXPENSES				
Cost of materials consumed	56.25	53.34	53.48	39.61
Purchase of stock in trade	6.55	0.00	3.33	5.34
Change in inventory of Finished Goods	-7.78	3.62	0.29	1.07
Employee benefit expenses	3.22	3.21	2.83	2.71
Other expenses	14.95	16.52	11.66	8.14
Total Expenses	73.19	76.69	71.59	56.87
EBITDA	5.29	4.94	6.88	5.97
Depreciation	0.81	0.71	0.66	0.64
EBIT	4.48	4.23	6.23	5.32
Interest	1.62	2.28	3.15	2.95
EBT	2.86	1.95	3.08	2.37
Tax expense:				
(i) Current tax	0.91	0.54	0.97	0.88
(ii) Deferred tax	-0.22	0.11	0.10	-0.07
(iii) MAT Credit	0.00	0.00	0.00	0.00
PAT	2.17	1.30	2.01	1.57

BALANCE-SHEET Highlights



Particulars (Rs.Crores)	FY19	FY18	FY17	FY16
Equity & Liabilities				
Shareholders' funds				
a. Share capital	3.75	3.75	3.75	2.75
b. Reserves & surplus	16.89	14.67	13.50	6.64
Total Shareholders fund	20.64	18.42	17.25	9.39
Non-current liabilities				
a. Long-term borrowings	0.45	0.74	0.29	0.17
b. Deferred tax liabilities (net)	0.60	0.82	0.71	0.61
d. Long-term provisions	0.28	0.11	0.14	0.16
Current liabilities				
a. Short-term borrowings	19.69	17.89	16.22	24.77
b. Trade payables	1.91	4.06	7.32	2.19
Others	0.22	0.69	0.48	0.38
d. Short term provisions	1.28	0.44	1.09	0.83
TOTAL	45.07	43.18	43.49	38.51
Non-current assets				
i) Tangible Assets	12.38	12.75	11.68	10.04
b. Non Current Investments	0.27	0.26	0.26	0.76
c. Long term loans & advances	0.12	0.23	0.23	0.21
Current assets				
a. Inventories	12.51	4.62	8.43	8.58
b. Trade receivables	15.16	12.68	15.52	11.36
c. Cash and cash equivalents	0.78	7.37	3.06	3.32
d. Short term loans & advances	3.17	4.78	4.27	4.12
e. Other current assets	0.68	0.49	0.04	0.13
TOTAL	45.07	43.18	43.49	38.51

EQUITY Highlights



Platform BSE SME

Total No of Shares 1.125 Crore

Promoters Holding 74.9%

Public Holding 25.1%



Market Price as on 26.06.19
Rs.37.7

Market Capitalisation
As on 26.06.19
Rs.42.44 Crores

Lot Size 3000

Total No of Free Lots 942

Thank You





Oceanic Foods Limited
Opp. Brooke Bond Factory, Pandit Nehru
Marg, Jamnagar – 361002

Contact Us info@oceanicfoods.com +91 288 2757355-66-77

Company Secretary cs@oceanicfoods.com

Investor Relations
shahina@valuewiseir.com
022-61946773