

OCEANIC FOODS LTD

Pioneering Innovating Growing

Q3 & 9M FY2020 Results

Feb.2020

DISCLAIMER



This Investor Presentation has been prepared by ValueWiseIR LLP in consultation with Oceanic Foods Limited (OFL) and does not constitute a prospectus or placement memorandum or an offer to acquire any securities. This presentation or any other documentation or information (or any part thereof) delivered or supplied should not be deemed to constitute an offer. No representation or warranty, express or implied is made as to, and no reliance should be placed on, the fairness, accuracy, completeness or correctness of such information or opinions contained herein. The information contained in this presentation is only current as of its date. Certain statements made in this presentation may not be based on historical information or facts and may be "forward looking statements", including those relating to the general business plans and strategy of OFL its future financial condition and growth prospects, future developments in its industry and its competitive and regulatory environment, and statements which contain words or phrases such as 'will', 'expected to', 'horizons of growth', 'strong growth prospects', etc., or similar expressions or variations of such expressions. These forward-looking statements involve a number of risks, uncertainties and other factors that could cause actual results, opportunities and growth potential to differ materially from those suggested by the forward-looking statements. Further, no representation or warranty expressed or implied is made nor is any responsibility of any kind accepted with respect to the completeness or accuracy of any information. Also, no representation or warranty, express or implied, is made that such information remains unchanged in any respect as of any date or dates after those stated herein with respect to matters concerning any statement made in this Investor Presentation. OFL may alter, modify or otherwise change in any manner the content of this presentation, without obligation to notify any person of such revision or changes. This presentation cannot be copied and disseminated in any manner. No person is authorized to give any information or to make any representation not contained in and not consistent with this presentation and, if given or made, such information or representation must not be relied upon as having been authorized by or on behalf of OFL. This presentation is strictly confidential. The earlier versions of this presentation, were in draft form, and should not be circulated or referred to by any person.

PROFILE Oceanic Foods



Management



Vinodrai Patel, Promoted company in 1972 and has since been the guiding force for the management team. He is the ex-Chairman and Managing Director with deep experience in Food processing. He has served as President, Jamnagar Chamber of Commerce & Industry and the President of All India Dehydrated Processing Association.



Ajesh Patel, Chairman & Whole Time Director, has experience of more than two decades in Food Processing industry and has overall responsibility in procurement & production. He is currently the treasurer of Jamnagar Chamber of Commerce and Industry.



Tulan Patel, Managing Director and CEO, oversees overall company operations and finance. He is a Bachelor of Computer Engineering from Bharatiya Vidhyapeeth, Pune and Masters in CS from The University of Akron (USA). He is also an Executive Committee Member of All India Food Processor Association (AIFPA).

About Oceanic

Oceanic Foods Limited Listed on the BSE SME Platform in March 2017. Established in 1972, it is a pioneer in Industrial production of sale Dehydrated and Vegetables and herbs in India. With one the most modern plants in the Industry, it caters to many MNC's in the food segment for their procurement domestic the and in international market.

The company has received several awards at state and national level, starting from The Excellence in Export Award in 1981 by then president of India. Awarded for outstanding export performance amongst all industry and product segments.

OUR MISSION Statement



Mission Statement

"To expand our business across the globe, supply finest products and establish long term mutually beneficial relationship with our customers to promote healthy living"



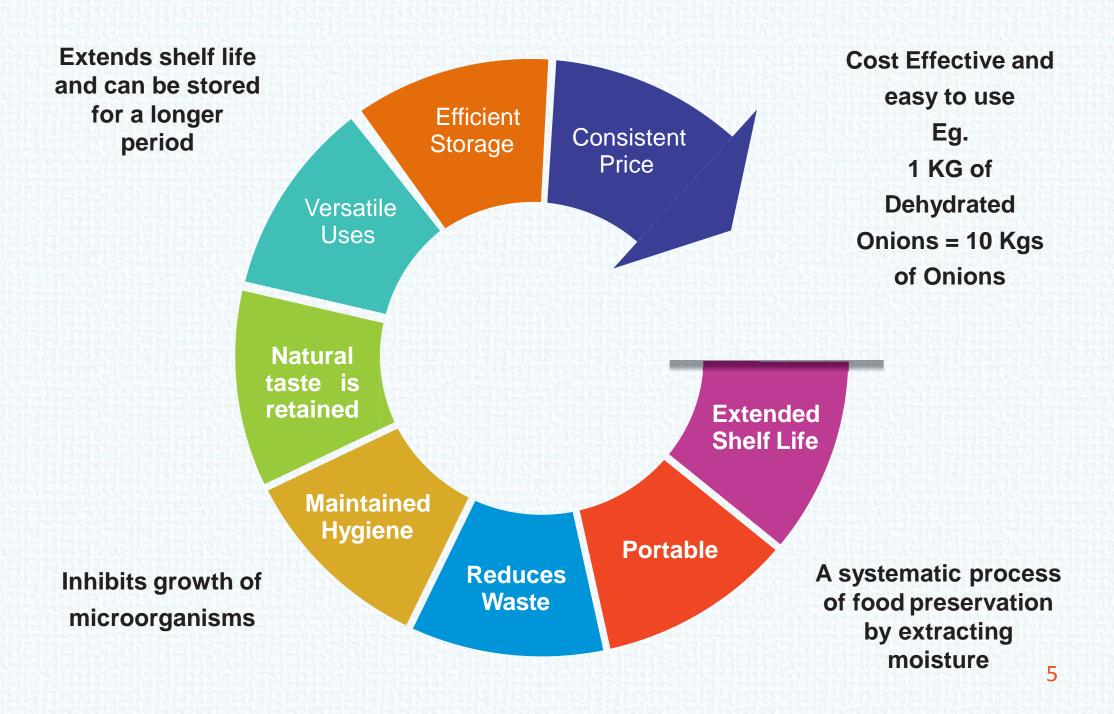


Vision Statement

- To be among top 5 globally renowned Dehydrated Vegetables segment
- To be one of trusted brand in B2B as well as retail business in food industry

FOOD DEHYDRATION Benefits & Utility





REVENUE Portfolio





Dehydrated Garlic

- Dehydrated Garlic Flakes
- Dehydrated Garlic Chopped
- Dehydrated Garlic Minced
- Dehydrated Garlic Granules
- Dehydrated Garlic Powder
- Dehydrated Toasted Garlic (All Forms)
- Dehydrated Fried Garlic

Dehydrated Onion

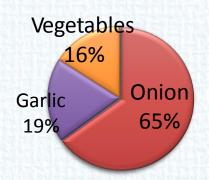
White, Red & Pink Onions

- Dehydrated Onion Flakes
- Dehydrated Onion Chopped
- Dehydrated Onion Minced
- Dehydrated Onion Granules
- Dehydrated Onion Powder
- Dehydrated Onion Toasted (All Forms)
- Dehydrated Onion Fried

CERTIFICATIONS



Product Wise Turnover







a supply chair





WIDE RANGE Of Product Offering



DEHY. GREEN CHILLI POWDER	DEHY. POTATO POWDER
DEHY. GINGER POWDER	DEHY. CARROT CUBES
DEHY. TAMARIND POWDER	DEHY. CARROT POWDER
DEHY. SWEET NEEM (CURRY) LEAVES	DEHY. CABBAGE POWDER
DEHY. SWEET NEEM (CURRY) LEAVES	DEHY. SPINACH FLAKES
DEHY. MINT LEAVES	DEHY. SPINACH POWDER
DEHY. MINT LEAVES POWDER	DEHY. LEMON POWDER
DEHY. CORIANDER LEAVES	DEHY. BEET ROOT POWDER
DEHY. CORIANDER LEAVES POWDER	DEHY. PARSLEY LEAVES
DEHY. KASURI METHI LEAVES	CUMIN SEEDS
DEHY. KASURI METHI LEAVES POWDER	BLACK SALT POWDER
DEHY. RAW MANGO POWDER (AMCHUR)	NON IODIZED FINE SALT
DEHY. TOMATO POWDER	RAW SALT
*** Customized packing is available on demand.	IODIZED FINE SALT



Onion Powder



Amchur Powder



Garlic Powder



Methi Powder



Chilly Powder



Tamarind Powder



Mint Powder



Corriander Powder



Curry Powder



Potato Powder

MARQUEE Clients





























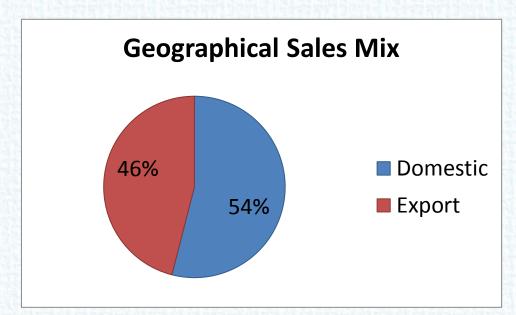






GLOBAL Presence







		Qty (N	/IT)	Sales (Rs.Crs)		
Location	FY20 9M	FY19 FY18		FY20 9M FY19		FY18
Philippines	153	160	144	1.95	2.04	2.13
Nigeria	320	366	209	5.42	6.75	2.13
Japan	30	40	57	0.37	0.43	0.78
Cameroon	317	300	184	5.17	5.07	1.86
Cote D'voire	587	543	907	9.93	9.67	8.17
Senegal	349	186	226	5.71	3.37	2.32
Peru	71	86	15	1.22	1.48	0.27
Malaysia	4	21	33	0.05	0.20	0.38
Others						
(Overseas)	35	0	33	0.72	0	12.48
India	4,096	5,117	5,042	35.91	43.70	44.26
Total	5,961	6,819	6,850	66.91	72.73	74.78

MANUFACTURING Facilities Are World Class



- Manufacturing & Processing units spread over more than 5 acres of land in aggregate with processing capacity of 3750 tpa of dehydrated Onion, 1000 tpa of dehydrated Garlic and 500 tpa of dehydrated Vegetables.
- Unit-I situated at Lalpur, spread over 5 acres of land is an automated plant which carries primary process of dehydration like peeling, washing, slicing and steam drying under ozone environment.
- Unit-II situated at Jamnagar, spread over half acre of land where secondary process of dehydration like oven-drying, sorting, mincing, grinding, metal detection, pulversing, and toasting is carried out with highest standard of quality.
- A state of art in-house Laboratory spread over 2,000 sq ft. for testing the quality of our products.

Cont..






<u>Lalpur</u>



Cont..





<u>Jamnagar</u>



Cont..





<u>In-house Lab</u>



MILESTONES



- * 1972: Pioneer in setting up Industrial Vegetable Dehydration Unit in India
- ❖ 1981 : Presidential Award for Excellence in Export
- ❖ 2004: Implemented HACCP Systems Standards, received 1ST HACCP in Dehydration Industry in India
- 2005 : USFDA Registered
- 2007 : Successfully Obtained Halal and Kosher Certification
- **2009**: Automated processing lines & Capacity Expansion
- ❖ 2010 : Completed SEDEX (SMETA Sedex Members Ethical Trade Audit) audit
- ❖ 2011: Begun Agricultural Sustainability Program for Onion & Garlic
- **2012**: Testing laboratory expanded, got approvals from MNC's
- ❖ 2013: Attained 100% Sustainable Sourcing certificate for dehydrated Onions & Garlics
- ❖ 2015: Awarded by NIFTEM (National Inst. of Food Technology Entrepreneurship & Management) Conclave
- ❖ 2017: Listing of Shares of the company on BSE SME Platform

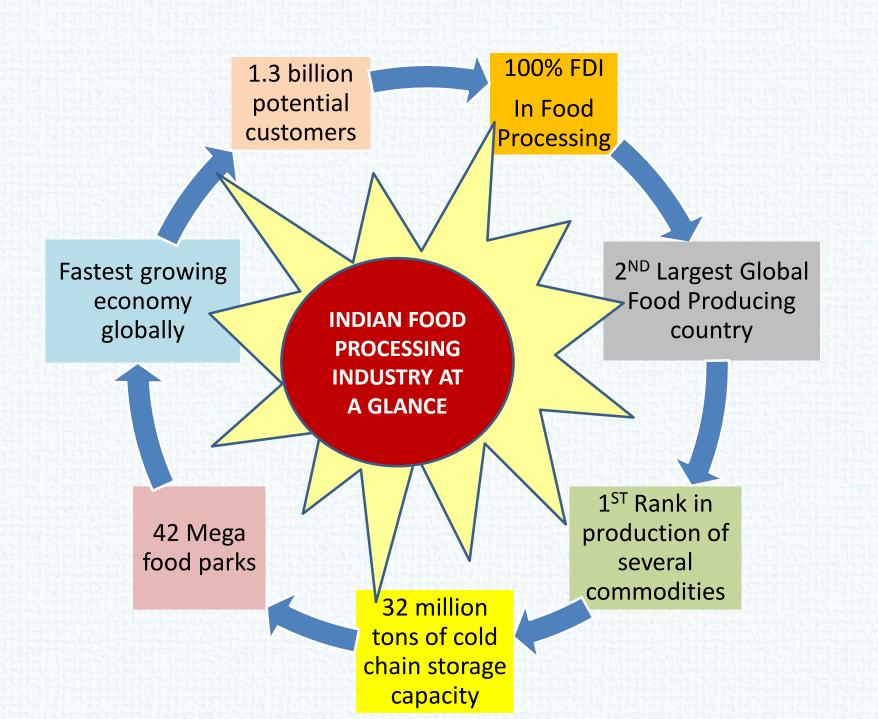
(Cont..)



- **2018**: Alcumus ISOQAR Certificate for Global standards for Food Safety
- ❖ 2018: Mr. Tulan Patel, CEO was awarded with the 'Indian Achievers Award − 2018"
- ❖ 2019: Successfully attained latest quality standard "BRC 8.0 A Grade" certification
- ❖ 2019: Bonus Issue (June, 2019) in ratio of 2:1 (Two Bonus Shares for every One held)
- ❖ 2019: Ranked among India top 100 SME companies and awarded SME'100 in June, 2019
- ❖ 2019: Received India's Most Trusted Companies Award 2019 by IBCC, USA
- * 2019: Became a member in "GOLDEN CIRCLE" of Nestle India Limited as a valued supply partner
- ❖ 2019: Migrated to BSE Main Board on 28th November, 2019

FOOD PROCESSING A Sun Rise Industry





INDIA Large Global Farm Producer



- ✓ Overall food market in India growing annually 12% and estimated to cross US\$ 540 Bn by 2020 vs US\$ 200 Bn in 2016-17
- ✓ Indian food products exports crossed USD 35.30 billion in FY2019.
- ✓ Government promoting Food Industry with Subsidies & Export Incentives
- ✓ Enabling policy environment. Fast clearances. Regulations aligned with global rules.



OUR STRENGHTS



World Class Manufacturing & Processing Facilities approved and	
Certified at National and International levels.	
Experienced Management Team.	
Sound Technical Know how.	
"BRC 8.0 – A Grade" certified.	
Strong Customer Base.	
Four decades of established relationship with MNCs.	
Ease of Raw Material Availability	
Debt Free Company.	1

STRATEGY For Growth



Dehydrated Foods: Think Oceanic

CURRENT STATUS

Full Capacity

Currently processing 3750 tpa of dehydrated Onion; 1000 tpa of dehydrated Garlic & 500 tpa of Dehydrated Vegetables

Over four decades of established relationships with MNCs - Nestle, Unilever, ITC, Givaudan, IFF etc

Raw Materials abundantly available in & around Gujarat; Contract farming & market supply chain established



FUTURE OUTLOOK

Plans for capacity expansion

The existing capacity is to be expanded &

Removal of Bottlenecks to reduce transportation and processing costs

Innovating 2022: Targeting Oceanic's health ingredients division catering "Food as Health" Concept

TARGETS



Rs. In Crores	FY2018-19	FY2019-20 Est	FY2020-21 Est	FY2021-22 Est
Turnover	75	95	105-120	150-160
PAT	2.1	3.1	6.0	10.0

- ✓ PAT improving on higher operational efficiency
- ✓ Volume growth is estimated to remain strong on good demand for dehydrated products, both in domestic and export markets
- ✓ The estimates are conservative & achievable
- ✓ Guidance is based on management estimates and are forward looking which may vary from actuals due to unforeseen circumstances.



✓ Planning to launch retail sales of Dehydrated Vegetable variants and also Seed Spices in B2B business

AWARDS & Recognition





CERTIFICATE OF REGISTRATION

Intertek Certification Ltd (UKAS 014) certifies that, having conducted an audit for the scope of activities. Unit 1-Primary Processing- (peeling, slicing, pressing, washing, primary drying) of vegetables like onion, garlic, curry & fenugreek leaves, mint & oriander leaves, tamarind, green chilli & ginger packed in LDPE bags for further processing. Unit 2-Secondary Processing - further drying &/or toasting, sorting, pulverising/mincing in different particle size of dehydrated material received only from Unit 1 packed in LDPE bags for despatch. at

Exclusions from Scope:

Product Categories:

Oceanic Foods Limited

BRC Site Code: 2117868

Site Address: UNIT -1: Jamnagar - Porbandar Highway, Lalpur, Jamnagar, Guiarat- 361170 India.

UNIT- 2: Opposite Brooke Bond Factory (Hindustan Unilever Ltd.), Pandit Nehru Marg, Jamnagar, Gujarat -361002, India

Has achieved Grade: A

Meets the requirements set out in the


BRC GLOBAL STANDARD for FOOD SAFETY

ISSUE 8: AUGUST 2018

Audit Programme: Announced



(n)





Oceanic Foods Limited Opp. Brooke Bond Factory (Hindustan Unilever Ltd.) Pandi Nehru Marg Jamnagar, Gujarat 361002 India

This is to certify that the 69 products specified in the listing below, manufactured by OCEANIC FOODS LIMITED of the above address, are Kosher and under our supervision.

PLEASE NOTE THE FOLLOWING CONDITIONS OF CERTIFICATION: All products listed below are Pareve.

All products listed below are certified Kosher when manufactured by Oceanic Foods Limited - Unit #2 of Jamnagar, Gujarat, India, as stated on reginal manufacturer's label. This letter of certification is valid through December 31, 2020 and is subject to renewal at that time.

BRAND: Oceanic Foods Limited

KD#	PRODUCT LISTING
KEGQGRXVBR	Black Salt Powder
KSK46FKB8D	Dehydrated Beet Root Powder
KH66YP7312	Dehydrated Cabbage Powder
KN5SQ1UH6T	Dehydrated Carrot Cubes
KL753QSPWJ	Dehydrated Carrot Powder
KQHSRNL753	Dehydrated Coriander Leaves
KDP0RMY3GF	Dehydrated Coriander Powder
K7CTJZI1ZB	Dehydrated Ginger Powder
KGMQPJIYNT	Dehydrated Green Chilli Powder
KK5RGS40DR	Dehydrated Kasuri Methi (Fenugreek) Leaves
K14VGAILQU	Dehydrated Kasuri Methi (Fenugreek) Leaves Powder
KOFSIZYKOT	Dehydrated Lemon Powder
KNYE827ETJ	Dehydrated Mint Leaves
KX0TXTV1A4	Dehydrated Mint Leaves Powder
KPAMGC2H6I	Dehydrated Potato Flakes
KBBG251LLP	Dehydrated Potato Powder
KL1BWBQ7YZ	Dehydrated Raw Mango (Amchur) Powder

Rabbi Eliyahu Shuman Director of Supervision Effective Through 12/31/2020

Dehydrated Spinach Flakes

122 Slade Avenue • Suite 300 • Baltimore, Maryland 21208 • Tel: 410-484-4110 • Fax: 410-653-9294 • www.star-k.org



VERIFICATION AUDIT STATEMENT

Control Union Certifications B.V.

OCEANIC FOODS LIMITED

Opp. Brooke Bond Factory (Hindustan Unilever Ltd.), Pandit Nehru Marg, Jamnagar, Gujarat, India

Has completed successfully the third-party verification process according FSA - Implementation Framework Version 2a (March 2019)



Soone: FSA Self assessments and farm m.

Date of issue: 11-09-2019





















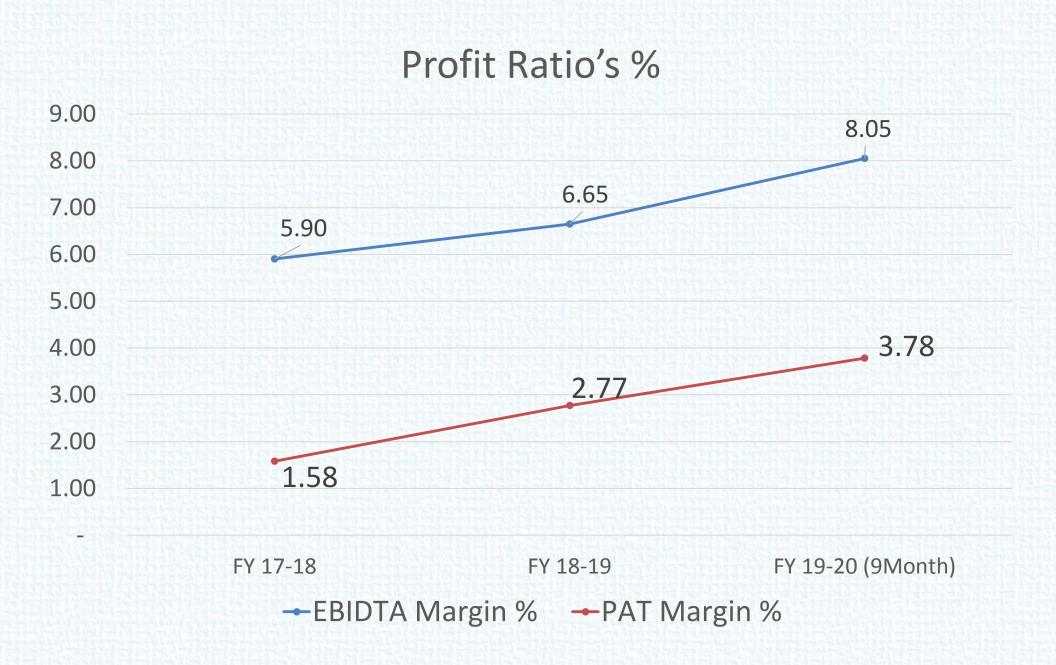
9M FY20 RESULT HIGHLIGHTS



- ✓ Revenue at Rs.69.52 crores up 26.63% YoY
- ✓ EBITDA at Rs.5.76 crores up 40.83% YoY
- ✓ PAT at Rs. 2.62 crores, 59.75% higher YoY
- ✓ Member in 'Golden Circle' of Nestle India Ltd as valued supply partner
- ✓ Bonus Issue of 2:1 in June, 2019
- ✓ Migrated to the BSE main board on 28th Nov., 2019
- ✓ Recently awarded with 'INDIA'S MOST TRUSTED COMPANIES 2019' by IBCC, USA

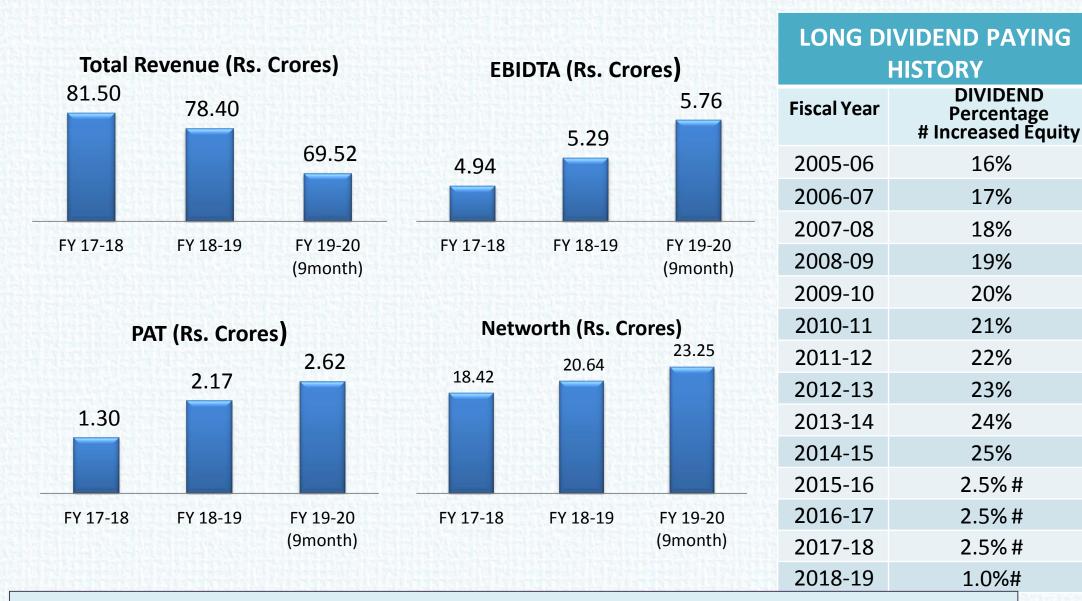
9MFY20 PROFITABILITY Ratios Improve





9MFY20 PROFITS Higher Than FY19





- # Dividend on fully diluted shares.
- In June, 2019 Bonus issued in ratio of 2:1 (Two Shares for every one held). The equity capital has increased to Rs.11.13 crores (1.125 crore shares of Rs.10 each).

Q3 & 9M FY20 PROFIT & LOSS Highlights



							23	FOODS LIN	ä
Particulars	(3mth) Q3FY20	(3mth) Q3FY19	YoY%	(9mth) 9MFY20	QoQ %	12mth FY19	12mth FY18	YoY%	
REVENUE (Operations)	24.99	18.48	35.23	69.34	23.16	78.40	81.50	-3.80	
Cost of Material	14.93	9.94		51.26		56.25	53.34		
Purchase Stock	-	6.55		-		6.55	0.00		
Change in inventory	4.57	-2.81		0.25		-7.78	3.62		
Employee expense	0.51	0.72		1.62		3.22	3.21		
Other Expenses	3.14	3.19		10.62		14.95	16.53		
Total Expenses	23.15	17.59	31.61	63.75		73.19	76.70	-4.58	
EBIDTA	1.84	0.89		5.59		5.21	4.80		
EBIDTA Margin %	7.36%	4.82%		8.06%		6.6%	5.9%		
Other Income	0.05	0.01		0.18		0.08	0.13		
Depreciation	0.22	0.22		0.66		0.81	0.71		
EBIT	1.67	0.68	145.59	5.11	-7.22	4.48	4.22	6.16	
Interest	0.43	0.42		1.65		1.62	2.28		
PBT	1.24	0.26	376.92	3.46	1.64	2.86	1.94	47.42	
Тах	0.32	0.07		0.83		0.69	0.65		
PAT	0.92	0.19	384.21	2.63	-7.07	2.17	1.30	68.22	
PAT Margin % # Incl. Other Income	3.68%	1.03%		3.79%		2.77%	1.58%		
EPS (Rs) Fully Diluted	0.82	0.17		2.34		1.93	1.16		
Numb. Shares (In CRS)	1.125	1.125		1.125		1.125	1.125		-

PROFIT & LOSS Highlights



Particulars (Rs.Crores)	FY20 (9 Months	FY19	FY18
INCOME			
Revenue from Operations	69.34	78.4	81.50
Other income	0.18	0.08	0.13
TOTAL REVENUE	69.52	78.48	81.63
EXPENSES			
Cost of materials consumed	51.26	56.25	53.34
Purchase of stock in trade	0.00	6.55	0.00
Change in inventory of Finished Goods	0.25	-7.78	3.62
Employee benefit expenses	1.62	3.22	3.21
Other expenses	10.63	14.95	16.52
Total Expenses	63.75	73.19	76.69
EBITDA	5.76	5.29	4.94
Depreciation	0.66	0.81	0.71
EBIT	5.10	4.48	4.23
Interest	1.65	1.62	2.28
EBT	3.45	2.86	1.95
Tax expense:			
(i) Current tax	0.82	0.91	0.54
(ii) Deferred tax	0.01	-0.22	0.11
(iii) MAT Credit	0.00	0.00	0.00
PAT	2.62	2.17	1.30

BALANCE-SHEET Highlights



Particulars (Rs.Crores)	FY20 (9 Months)	FY19	FY18
Equity & Liabilities			
Shareholders' funds			
a. Share capital	11.25	3.75	3.75
b. Reserves & surplus	12.00	16.89	14.67
Total Shareholders fund	23.25	20.64	18.42
Non-current liabilities			
a. Long-term borrowings	0.48	0.45	0.74
b. Deferred tax liabilities (net)	0.57	0.60	0.82
d. Long-term provisions	0.32	0.28	0.11
Current liabilities			
a. Short-term borrowings	12.04	19.69	17.89
b. Trade payables	7.56	1.91	4.06
Others	1.16	0.22	0.69
d. Short term provisions	0.70	1.28	0.44
TOTAL	46.08	45.07	43.18
Non-current assets			
a. Tangible Assets	13.32	12.38	12.75
b. Non Current Investments	0.24	0.27	0.26
c. Long term loans & advances	0.15	0.12	0.23
Current assets			
a. Inventories	12.09	12.51	4.62
b. Trade receivables	14.87	15.16	12.68
c. Cash and cash equivalents	2.27	0.78	7.37
d. Short term loans & advances	3.06	3.17	4.78
e. Other current assets	0.08	0.68	0.49
TOTAL	46.08	45.07	43.18

EQUITY Highlights



Platform BSE

Total No of Shares 1.125 Crore

Promoters Holding 74.9%

Public Holding 25.1%



Market Price as on 17.02.20 Rs.53.30

Market Capitalisation
As on 17.02.20
Rs.59.96 Crores

Lot Size

Pledged Shares
Nil

Thank You





Oceanic Foods Limited
Opp. Brooke Bond Factory, Pandit Nehru
Marg, Jamnagar – 361002

Contact Us info@oceanicfoods.com +91 288 2757355-66-77

Investor Relations

Vidit.gupta@valuewiseir.com
+91 9082848380